

ARGHON

www.ARCHONind.com





LIQUID LEVEL GAUGES



ARCHON's quality line of Liquid Level Gauges are available in single or multiple section types. All ARCHON Gauges share the following quality features:

Standard Features:

- Carbon or 316 stainless steel one piece liquid chamber.
- Drop-forged covers that completely wrap around the sight glass.
- Tempered borosilicate glass to provide safety and reliability up to 600 degrees Fahrenheit (315 degrees Celsius).
- Recesses in the liquid chamber and the wrap around covers, for each individual sight glass and gasket, prevent internal pressure from blowing out the glass or gasket.
- High temperature steel bolts and nuts are spaced to ensure uniform pressure on the sight glasses and gaskets.
- End, Side or Back connections are available in 3/4" and 1/2" NPT

Thru-Vision Gauges:

Thru-Vision Gauge

Reflex Gauges:

Using a flat reflex glass with reflecting prisms this gauge shows the liquid as black and any empty space as silver. This ensures a distinct reading of the liquid level. Large Chamber Gauges are also available.

Weld Pad Gauges:


These gauges are designed to be welded directly onto the tank where standard gauges are impractical. The standard Weld Pad Gauge is available with Thru-Vision or Reflex sight glass to indicate liquid level.

Optional Equipment:

- Frost proof sight glass extensions provide visibility in temperatures as low as minus 325 degrees Fahrenheit.
- Internal and external heating/cooling tubes are available for services where it is necessary to keep the fluids flowing freely.
- End, Side or Back connections are available with ANSI flanges or female socket weld.
- Sight glass for service temperature up to 750 degrees F.

Maximum Rating:

Thru-Vision: 2000psi @ 100° F (TM), 3000psi @ 100° F (TH) **Reflex:** 3000psi @ 100° F (RM), 4000psi @ 100° F (RH)



Frost-Proof Reflex Gauge



ARMORED LIQUID LEVEL GAUGES

Reflex Model RL and Transparent Model TL

LOW PRESSURE FLAT GLASS GAUGES

ARCHON models RL and TL are low pressure gauges and are available in both single and multiple section types 1 through 9 with a one-piece liquid chamber. They are machined from solid bar stock of cold rolled carbon steel, stress relieved and assembled complete with drop forged steel covers, tempered borosilicate glass, gaskets, bolts and nuts, making the gauges resistant to thermal shock, heat, corrosion and abrasion.

The liquid chamber is recessed to hold each individual gauge glass and gasket snugly, eliminating any possible movement by internal pressure.

All bolts are properly spaced to ensure uniform pressure on the glass and gaskets, and are manufactured from ASTM grade steel. The gaskets used are of the finest quality, uniform in thickness and accurately die-cut. Our standard gasket material is compressed non-asbestos, but can be interchanged with alternate material depending on the liquid being used.

Gauges are also available in Stainless Steel, Monel, or other alloys.

ARCHON does not recommend low pressure gauges for steam applications.

Please review the tables below for temperature and pressure ratings..





Pressure and Temperature Ratings:						
		ARCHON R	eflex Gauge	s Model RL		
Size Gauge	100°F	200°F	300°F	400°F	500°F	600°F
1 x 1	2400	2320	2240	2150	2000	1780
1 x 2	2325	2250	2170	2080	1940	1720
1 x 3	2250	2180	2100	2020	1880	1670
1 x 4	2175	2100	2020	1940	1820	1600
1 x 5	2100	2030	1960	1880	1750	1550
1 x 6	2025	1950	1890	1810	1680	1500
1 x 7	1950	1890	1820	1750	1630	1440
1 x 8	1875	1820	1750	1680	1560	1390
1 x 9	1800	1740	1680	1620	1510	1340

All Gauges Hydrostatic	Tested: 1.5 times 100°F Rating
------------------------	--------------------------------

Ph: (800) 554-1394

	Pressure and Temperature Ratings:						
	AR	CHON Tran	sparent Ga	uges Model	TL		
Size Gauge	100°F	200°F	300°F	400°F	500°F	600°F	
1 x 1	2000	1930	1870	1790	1660	1480	
1 x 2	1815	1715	1690	1620	1510	1340	
1 x 3	1630	1580	1520	1460	1360	1210	
1 x 4	1440	1390	1340	1290	1200	1060	
1 x 5	1250	1210	1170	1120	1040	920	
1 x 6	1065	1030	995	950	890	790	
1 x 7	875	845	815	785	730	645	
1 x 8	690	665	645	620	575	510	
1 x 9	500	480	465	445	415	370	

All Gauges Hydrostatic Tested: 1.5 times 100°F Rating

Fax: (845) 368-3040

Correction Factor Table-To be Applied to the 100% Ratings Listed Above

% of Rating	100%	75%	50%	25%
Chamber	Carbon Steel, 304SS and 316SS	Monel		
Gasket Material	Teflon Lo-Flo,		Pure Teflon,	
Liquid Side	Non-Asbestos		Kel-F Shields	
Gasket Material	Non-Asbestos		Teflon Lo-Flo	Pure Teflon
Liquid & Cover Side				
	Non-Frost			
Optional Features	Extensions			
	(Max. Temp. 100°F)			



ARMORED LIQUID LEVEL GAUGES

Reflex Model RM and Transparent Model TM

ARCHON models RM and TM are medium pressure gauges and are available in both single and multiple section types 1 through 9 with a onepiece liquid chamber. They are machined from solid bar stock of cold rolled carbon steel, stress relieved and assembled complete with drop forged steel covers, tempered borosilicate glass, gaskets, bolts and nuts, making the gauges resistant to thermal shock, heat, corrosion and abrasion.

The liquid chamber is recessed to hold each individual gauge glass and gasket snugly, eliminating any possible movement by internal pressure.

All bolts are properly spaced to ensure uniform pressure on the glass and gaskets, and are manufactured from ASTM grade steel. The gaskets used are of the finest quality, uniform in thickness and accurately die-cut. Our standard gasket material is compressed non-asbestos, but can be interchanged with alternate material depending on the liquid being used.

Gauges are also available in Stainless Steel, Monel, or other alloys.

Please review the tables below for temperature and pressure ratings..



Pressure and Temperature Ratings: ARCHON Reflex Gauges Model RM							
Size Gauge	100°F	100°F 200°F 300°F 400°F 500°F 600°F					
1 x 1	3000	2800	2625	2475	2250	2000	
1 x 2	2850	2700	2500	2360	2150	1900	
1 x 3	2700	2600	2400	2200	2000	1800	
1 x 4	2600	2450	2350	2150	1900	1750	
1 x 5	2550	2400	2200	2000	1850	1600	
1 x 6	2400	2250	2100	1900	1700	1500	
1 x 7	2250	2100	1975	1825	1650	1450	
1 x 8	2100	2000	1850	1700	1550	1350	
1 x 9	2000	1900	1775	1625	1470	1300	

ΑI	Gauges	Hydrostatic	Tested: 1.5	times	100°F Rating
----	--------	-------------	-------------	-------	--------------

Fax: (845) 368-3040

Pressure and Temperature Ratings: ARCHON Transparent Gauges Model TM								
Size Gauge	100°F	100°F 200°F 300°F 400°F 500°F 600°F						
1 x 1	2000	1850	1750	1650	1500	1300		
1 x 2	1900	1750	1650	1500	1450	1250		
1 x 3	1800	1650	1500	1400	1300	1100		
1 x 4	1700	1550	1400	1300	1200	1070		
1 x 5	1600	1450	1300	1200	1100	1000		
1 x 6	1500	1300	1200	1100	1000	900		
1 x 7	1400	1200	1100	1000	925	850		
1 x 8	1300	1100	1000	900	850	750		
1 x 9	1200	1050	900	800	750	650		

All Gauges Hydrostatic Tested: 1.5 times 100°F Rating

Ph: (800) 554-1394

Correction Factor Table-To be Applied to the 100% Ratings Listed Above

% of Rating	100%	75%	50%	25%
Chamber	Carbon Steel, 304SS and 316SS	Monel		
Gasket Material Liquid Side	Teflon Lo-Flo, Non-Asbestos		Pure Teflon, Kel-F Shields	
Gasket Material Liquid & Cover Side	Non-Asbestos		Teflon Lo-Flo	Pure Teflon
Optional Features	Non-Frost Extensions (Max. Temp. 100°F)			



ARMORED LIQUID LEVEL GAUGES

3-1/4"

Model RL/RM Reflex

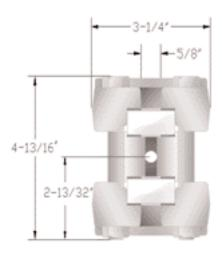
REFLEX GAUGES - This gauge type is equipped with flat reflex glass comprised of reflecting prisms which cause the liquid inside to appear black in color. The space above appears silvery in direct contrast assuring a distinct reading of the liquid level.

TRANSPARENT GAUGES - This gauge type is equipped with two flat plain glass sections; one on either side of the liquid chamber. This allows light to pass through the gauge permitting clear observation of liquid level, color and clarity.

Plastic or MICA shields can be furnished when handling caustic substances, acids or media corrosive to glass.

Connection styles available:

1/2" or 3/4" NPT Female with end, side or back connections.



Model TL/TM Transparent

End Connected

Ph: (800) 554-1394

Sections	Glass Size	e Visible Length	Overall	Overall Length		
	inch		mm	inch	mm	
1	1	3.750	95	5.250	133	
1	2	4.750	121	6.250	159	
1	3	5.750	146	7.250	184	
1	4	6.750	171	8.250	210	
1	5	7.875	200	9.375	238	
1	6	9.125	232	10.625	270	
1	7	10.250	260	11.750	298	
1	8	11.875	302	13.375	340	
1	9	12.625	321	14.125	359	
2	4	15.000	381	16.500	419	
2	5	17.250	438	18.750	476	
2	6	19.750	502	21.250	540	
2	7	22.000	559	23.500	597	
2	8	25.250	641	26.750	679	
2	9	26.750	679	28.250	718	
3	6	30.375	772	31.875	810	
3	7	33.750	857	35.250	895	
3	8	38.625	981	40.125	1019	
3	9	40.875	1038	42.375	1076	
4	7	45.500	1156	47.000	1194	
4	8	52.000	1321	53.500	1359	
4	9	55.000	1397	56.500	1435	
5	7	57.250	1454	58.750	1492	
5	8	65.375	1661	66.875	1699	
5	9	69.125	1756	70.625	1794	
6	8	78.750	2000	80.250	2038	
6	9	83.250	2115	84.750	2153	
7	8	92.125	2340	93.625	2378	
7	9	97.375	2473	98.875	2511	
8	8	105.500	2680	107.000	2718	
8	9	111.500	2832	113.000	2870	
9	8	118.875	3019	120.375	3058	
9	9	125.625	3191	127.125	3229	
10	8	132.250	3359	133.750	3397	
10	9	139.750	3550	141.250	3588	

Fax: (845) 368-3040



ARMORED LIQUID LEVEL GAUGES

Reflex Model RH and Transparent Model TH


ARCHON models RH and TH are high pressure gauges and are available in both single and multiple section types 1 through 9 with a one-piece liquid chamber. They are machined from solid bar stock of cold rolled carbon steel, stress relieved and assembled complete with drop forged steel covers, tempered borosilicate glass, gaskets, bolts and nuts, making the gauges resistant to thermal shock, heat, corrosion and abrasion.

The liquid chamber is recessed to hold each individual gauge glass and gasket snugly, eliminating any possible movement by internal pressure.

All bolts are properly spaced to ensure uniform pressure on the glass and gaskets, and are manufactured from ASTM grade steel. The gaskets used are of the finest quality, uniform in thickness and accurately die-cut. Our standard gasket material is compressed non-asbestos, but can be interchanged with alternate material depending on the liquid being used.

Gauges are also available in Stainless Steel, Monel, or other alloys..

Please review the tables below for temperature and pressure ratings.



Pressure and Temperature Ratings:							
		ARCHON R	eflex Gauge	s Model RH			
Size	100°F	100°F 200°F 300°F 400°F 500°F 600°F					
Gauge							
1 x 1	4000	3800	3600	3350	3100	2775	
1 x 2	3850	3700	3500	3200	2950	2650	
1 x 3	3700	3500	3300	3100	2850	2550	
1 x 4	3600	3400	3250	3000	2750	2450	
1 x 5	3450	3300	3100	2900	2650	2400	
1 x 6	3300	3150	3000	2800	2550	2300	
1 x 7	3200	3050	2900	2700	2450	2200	
1 x 8	3100	2950	2800	2550	2350	2100	
1 x 9	3000	2800	2650	2450	2250	2000	

All Gauges Hydrostation	: Tested: 1.5 times	100°F Rating
-------------------------	---------------------	--------------

Fax: (845) 368-3040

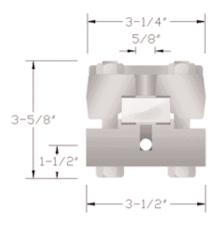
Pressure and Temperature Ratings: ARCHON Transparent Gauges Model TH							
Size Gauge	100°F	200°F	300°F	400°F	500°F	600°F	
1 x 1	3000	2850	2750	2550	2300	2000	
1 x 2	2850	2700	2550	2400	2200	1900	
1 x 3	2700	2550	2400	2300	2100	1800	
1 x 4	2550	2450	2300	2200	1950	1750	
1 x 5	2450	2300	2200	2100	1850	1700	
1 x 6	2400	2250	2100	2000	1800	1600	
1 x 7	2200	2100	1950	1850	1700	1500	
1 x 8	2050	1950	1800	1700	1600	1400	
1 x 9	2000	1900	1750	1650	1500	1300	

All Gauges Hydrostatic Tested: 1.5 times 100°F Rating

Correction Factor Table-To be Applied to the 100% Ratings Listed Above

% of Rating	100%	75%	50%	25%
Chamber	Carbon Steel, 304SS and 316SS	Monel		
Gasket Material Liquid Side	Teflon Lo-Flo, Non-Asbestos		Pure Teflon, Kel-F Shields	
Gasket Material Liquid & Cover Side	Non-Asbestos		Teflon Lo-Flo	Pure Teflon
Optional Features	Non-Frost Extensions (Max. Temp. 100°F)			

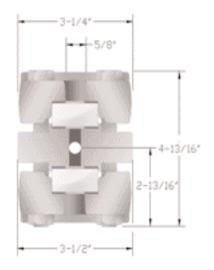
ARMORED LIQUID LEVEL GAUGES



REFLEX GAUGES - This gauge type is equipped with flat reflex glass comprised of reflecting prisms which cause the liquid inside to appear black in color. The space above appears silvery in direct contrast assuring a distinct reading of the liquid level.

TRANSPARENT GAUGES - This gauge type is equipped with two flat plain glass sections; one on either side of the liquid chamber. This allows light to pass through the gauge permitting clear observation of liquid level, color and clarity.

Plastic or MICA shields can be furnished when handling caustic substances, acids or media corrosive to glass.



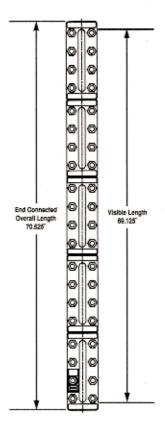
Model TH Transparent

Model RH Reflex

Connection styles available:

1/2" or 3/4" NPT Female with end, side or back connections.

5 Section Gauge Size 9 Glass



Ph: (800) 554-1394

Sections	Glass Size	Visible	Length		nnected Length
		inch mm		inch	mm
1	1	3.750	95	5.250	133
1	2	4.750	121	6.250	159
1	3	5.750	146	7.250	184
1	4	6.750	171	8.250	210
1	5	7.875	200	9.375	238
1	6	9.125	232	10.625	270
1	7	10.250	260	11.750	298
1	8	11.875	302	13.375	340
1	9	12.625	321	14.125	359
2	4	15.000	381	16.500	419
2	5	17.250	438	18.750	476
2	6	19.750	502	21.250	540
2	7	22.000	559	23.500	597
2	8	25.250	641	26.750	679
2	9	26.750	679	28.250	718
3	6	30.375	772	31.875	810
3	7	33.750	857	35.250	895
3	8	38.625	981	40.125	1019
3	9	40.875	1038	42.375	1076
4	7	45.500	1156	47.000	1194
4	8	52.000	1321	53.500	1359
4	9	55.000	1397	56.500	1435
5	7	57.250	1454	58.750	1492
5	8	65.375	1661	66.875	1699
5	9	69.125	1756	70.625	1794
6	8	78.750	2000	80.250	2038
6	9	83.250	2115	84.750	2153
7	8	92.125	2340	93.625	2378
7	9	97.375	2473	98.875	2511
8	8	105.500	2680	107.000	2718
8	9	111.500	2832	113.000	2870
9	8	118.875	3019	120.375	3058
9	9	125.625	3191	127.125	3229
10	8	132.250	3359	133.750	3397
10	9	139.750	3550	141.250	3588

Fax: (845) 368-3040



ARMORED LIQUID LEVEL GAUGES

Large Chamber Gauges Model RLC and TLC


ARCHON models RLC and TLC are designed to give a more accurate reading for liquids that have a tendency to surge or boil, than could be achieved with the standard gauges.

Here are some of the qualities that make ARCHON armored gauges superior to our competitors gauges:

- •The liquid chamber is made from exceptionally heavy tubing 2" ID x 3-3/4"OD with a 7/8" wall thickness.
- •The liquid chamber is recessed to hold each individual gauge glass and gasket snugly, eliminating any possible movement by internal pressure.
- •The covers are fitted to the liquid chamber with stud bolts, making assembly or replacement of glasses and gaskets much easier and faster than with curved U-bolts and through bolts.

The covers are drop forged, machined to fit the contour of the glass and provides full support for the front cushion gasket. It is bolted to the face of the liquid chamber with the glass and gaskets in between.

Gaskets used are of the finest quality, uniform in thickness and accurately die-cut. Our standard gasket material is compressed non-asbestos, but can be interchanged with alternate material depending on the liquid being used.



Pressure and Temperature Ratings: ARCHON Reflex Gauges Model RLC							
Size Gauge	100°F	200°F	300°F	400°F	500°F	600°F	
1 x 1	2000	1900	1850	1750	1550	1300	
1 x 2	1950	1850	1750	1600	1450	1270	
1 x 3	1900	1800	1700	1550	1400	1250	
1 x 4	1850	1750	1650	1500	1350	1220	
1 x 5	1800	1700	1600	1450	1300	1200	
1 x 6	1750	1650	1550	1400	1250	1170	
1 x 7	1700	1600	1500	1350	1200	1150	
1 x 8	1600	1500	1400	1300	1150	1100	
1 x 9	1500	1400	1350	1250	1100	1050	

All Gauges Hydrostatic Tested: 1.5 times 100°FR	ating
---	-------

Fax: (845) 368-3040

Pressure and Temperature Ratings: ARCHON Transparent Gauges Model TLC								
Size Gauge	100°F							
1 x 1	1500	1400	1300	1150	1000	850		
1 x 2	1450	1350	1250	1100	970	830		
1 x 3	1400	1300	1200	1070	940	800		
1 x 4	1350	1250	1150	1040	900	770		
1 x 5	1300	1200	1100	1000	870	750		
1 x 6	1250	1150	1050	950	830	720		
1 x 7	1200	1100	1000	900	800	700		
1 x 8	1100	1050	950	850	750	650		
1 x 9	1000	950	850	750	650	550		

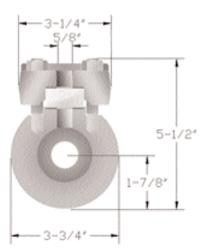
All Gauges Hydrostatic Tested: 1.5 times 100°F Rating

Correction Factor Table-To be Applied to the 100% Ratings Listed Above

% of Rating	100%	75%	50%	25%
Chamber	Carbon Steel, 304SS and 316SS	Monel	Bronze	
Gasket Material Liquid Side	Teflon Lo-Flo, Non-Asbestos		Pure Teflon, Kel-F Shields	
Gasket Material Liquid & Cover Side	Non-Asbestos		Teflon Lo-Flo	Pure Teflon
Optional Features	Non-Frost Extensions (Max. Temp. 100°F)			



ARMORED LIQUID LEVEL GAUGES



ARCHON Model RLC Large Chamber Unit

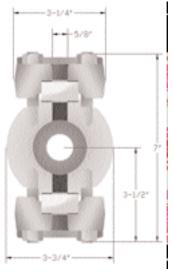
We can furnish these gauges in single section sizes 1 through 9 or in multiple section type with one-piece liquid chamber for the entire length of the gauge.

The liquid chamber can be supplied in Steel or Stainless Steel to meet specific requirements.

REFLEX GAUGES - This gauge type is equipped 5-1/2" with flat reflex glass comprised of reflecting prisms which cause the liquid inside to appear black in color. The space above appears silvery in direct contrast assuring a distinct reading of the liquid level.

TRANSPARENT GAUGES - This gauge type is equipped with two flat plain glass sections; one on either side of the liquid chamber. This allows light to pass through the gauge permitting clear observation of liquid level, color and clarity.

Plastic or MICA shields can be furnished when handling caustic substances, acids or media corrosive to glass.



ARCHON Model TLC Large Chamber Unit

Visible Length End Connected

Ph: (800) 554-1394

5 Section Gauge Size 9 Glass

Sections	Glass Size	Visible	Length	Overall Length		
Ocotions	Oldoo Oleo	inch	mm	inch	mm	
1	1	3.750	95	5.250	133	
1	2	4.750	121	6.250	159	
1	3	5.750	146	7.250	184	
1	4	6.750	171	8.250	210	
1	5	7.875	200	9.375	238	
1	6	9.125	232	10.625	270	
1	7	10.250	260	11.750	298	
1	8	11.875	302	13.375	340	
1	9	12.625	321	14.125	359	
2	4	15.000	381	16.500	419	
2	5	17.250	438	18.750	476	
2	6	19.750	502	21.250	540	
2	7	22.000	559	23.500	597	
2	8	25.250	641	26.750	679	
2	9	26.750	679	28.250	718	
3	6	30.375	772	31.875	810	
3	7	33.750	857	35.250	895	
3	8	38.625	981	40.125	1019	
3	9	40.875	1038	42.375	1076	
4	7	45.500	1156	47.000	1194	
4	8	52.000	1321	53.500	1359	
4	9	55.000	1397	56.500	1435	
5	7	57.250	1454	58.750	1492	
5	8	65.375	1661	66.875	1699	
5	9	69.125	1756	70.625	1794	
6	8	78.750	2000	80.250	2038	
6	9	83.250	2115	84.750	2153	
7	8	92.125	2340	93.625	2378	
7	9	97.375	2473	98.875	2511	
8	8	105.500	2680	107.000	2718	
8	9	111.500	2832	113.000	2870	
9	8	118.875	3019	120.375	3058	
9	9	125.625	3191	127.125	3229	
10	8	132.250	3359	133.750	3397	
10	9	139.750	3550	141.250	3588	

Fax: (845) 368-3040



ARMORED LIQUID LEVEL GAUGES

ARCHON model RLG and TLG Weld Pad Type Gauges

ARCHON Weld Pad Gauges are designed to be welded directly to a tank or other liquid-containing vessels. The body lengths and visibility are the same as standard gauges in single or multiple section type. These gauges consist of a pad which is machined from bar stock 3 1/2" wide, standard forged covers, glass, gaskets & bolts.

The model RLG with Reflex Glass is used where only the reading of the liquid level is desired.

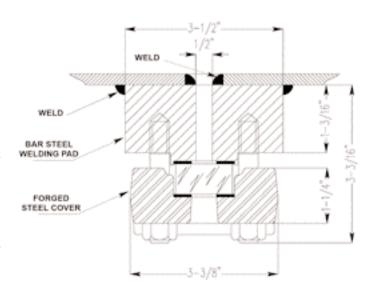
The model TLG with Transparent Glass is used where the installation is made on each side of the vessel for look through visibility.

The Weld Pad is normally furnished flat but can be machined to fit the contour of the vessel.

The Pad material can be Carbon Steel, Stainless Steel or other specified Alloys.

The standard cover is Forged Steel but other Alloys are available.

Fax: (845) 368-3040



RLG / TLG	Sactions	Glass Size	Visible Le	ngth, V	Overall I	ength, L
Model	Sections	Glass Size	inch	mm	inch	mm
1 x 1	1	1	3 3/4	95	5 1/4	133
1 x 2	1	2	4 3/4	121	6 1/4	159
1 x 3	1	3	5 3/4	146	7 1/4	184
1 x 4	1	4	6 3/4	171	8 1/4	210
1 x 5	1	5	7 7/8	200	9 3/8	238
1 x 6	1	6	9 1/8	232	10 5/8	270
1 x 7	1	7	10 1/4	260	11 3/4	298
1 x 8	1	8	11 7/8	302	13 3/8	340
1 x 9	1	9	12 5/8	321	14 1/8	359
2 x 4	2	4	15	381	16 1/2	419
2 x 5	2	5	17 1/4	438	18 3/4	476
2 x 6	2	6	19 3/4	502	21 1/4	540
2 x 7	2	7	22	559	23 1/2	597
2 x 8	2	8	25 1/4	641	26 3/4	679
2 x 9	2	9	26 3/4	679	28 1/4	718
3 x 6	3	6	30 3/8	772	31 7/8	810
3 x 7	3	7	33 3/4	857	35 1/4	895
3 x 8	3	8	38 5/8	981	40 1/8	1019
3 x 9	3	9	40 7/8	1038	42 3/8	1076
4 x 7	4	7	45 1/2	1156	47	1194
4 x 8	4	8	52	1321	53 1/2	1359
4 x 9	4	9	55	1397	56 1/2	1435
5 x 7	5	7	57 1/4	1454	58 3/4	1492
5 x 8	5	8	65 3/8	1661	66 7/8	1699
5 x 9	5	9	69 1/8	1756	70 5/8	1794



ARMORED LIQUID LEVEL GAUGES

VESSEL CENTERS for ARCHON REFLEX and TRANSPARENT GAUGES

(Dimensions listed in the table below show the minimum distance permissible for each gauge and gauge cock assembly.)

Choose the type gauge and gauge cocks desired according to the pressure and temperature ratings.

			Min	imum Distance be	tween Gauge Coc	k Centers in inch	es
			End Connected with Nipples	Union End Connected with Nipples	Standard Close Hook-up	Offset Close Hook-up (Offset Inside)	Offset Close Hook-up (Offset Outside)
Size	Body Length	Visibility	Gauge Cocks BB-101*** 705, 706, 905, 906	Gauge Cocks BB-121** 725, 726, 925, 926	*Without Gauge Cocks	* Gauge Cocks 700 & 900 Series BB-100 Series	* Gauge Cocks 700 & 900 Series BB-100 Series
1x1	5 1/4"	3 3/4"	8 3/4"	11 1/8"	5 1/4"	3 1/2"	7"
1x2	6 1/4"	4 3/4"	9 3/4"	12 1/8"	6 1/4"	4 1/2"	8"
1x3	7 1/4"	5 3/4"	10 3/4"	13 1/8"	7 1/4"	5 1/2"	9"
1x4	8 1/4"	6 3/4"	11 3/4"	14 1/8"	8 1/4"	6 1/2"	10"
1x5	9 3/8"	7 7/8"	12 7/8"	15 1/4"	9 3/8"	7 5/8"	11 1/8"
1x6	10 5/8"	9 1/8"	14 1/8"	16 1/2"	10 5/8"	8 7/8"	12 3/8"
1x7	11 3/4"	10 1/4"	15 1/4"	17 5/8"	11 3/4"	10"	13 1/2"
1x8	13 3/8"	11 7/8"	16 7/8"	19 1/4"	13 3/8"	11 5/8"	15 1/8"
1x9	14 1/8"	12 5/8"	17 5/8"	20"	14 1/8"	12 3/8"	15 7/8"
2x4	16 1/2"	15"	20"	22 3/8"	16 1/2"	14 3/4"	18 1/4"
2x5	18 3/4"	17 1/4"	22 1/4"	24 5/8"	18 3/4"	17"	20 1/2"
2x6	21 1/4"	19 3/4"	24 3/4"	27 1/8"	21 1/4"	19 1/2"	23"
2x7	23 1/2"	22"	27"	29 3/8"	23 1/2"	21 3/4"	25 1/4"
2x8	26 3/4"	25 1/4"	30 1/4"	32 5/8"	26 3/4"	25"	28 1/2"
2x9	28 1/4"	26 3/4"	31 3/4"	34 1/8"	28 1/4"	26 1/2"	30"
3x6	31 7/8"	30 3/8"	35 3/8"	37 3/4"	31 7/8"	30 1/8"	33 5/8"
3x7	35 1/4"	33 3/4"	38 3/4"	41 1/8"	35 1/4"	33 1/2"	37"
3x8	40 1/8"	38 5/8"	43 5/8"	46"	40 1/8"	38 3/8"	41 7/8"
3x9	42 3/8"	40 7/8"	45 7/8"	48 1/4"	42 3/8"	40 5/8"	44 1/8"
4x7	47"	45 1/2"	50 1/2"	52 7/8"	47"	45 1/4"	48 3/4"
4x8	53 1/2"	52"	57"	59 3/8"	53 1/2"	51 3/4"	55 1/4"
4x9	56 1/2"	55"	60"	62 3/8"	56 1/2"	54 3/4"	58 1/4"
5x7	58 3/4"	57 1/4"	62 1/4"	64 5/8"	58 3/4"	57"	60 1/2"
5x8	66 7/8"	65 3/8"	70 3/8"	72 3/4"	66 7/8"	65 1/8"	68 5/8"
5x9	70 5/8"	69 1/8"	74 1/8"	76 1/2"	70 5/8"	68 7/8"	72 3/8"
6x8	80 1/4"	78 3/4"	83 3/4"	86 1/8"	80 1/4"	78 1/2"	82"
6x9	84 3/4"	83 1/4"	88 1/4"	90 5/8"	84 3/4"	83"	86 1/2"
7x8	93 5/8"	92 1/8"	97 1/8"	99 1/2"	93 5/8"	91 7/8"	95 3/8"
7x9	98 7/8"	97 3/8"	102 3/8"	104 3/4"	98 7/8"	97 1/8"	100 5/8"
8x8	107"	105 1/2"	110 1/2"	112 7/8"	107"	105 1/4"	108 3/4"
8x9	113"	111 1/2"	116 1/2"	118 7/8"	113"	111 1/4"	114 3/4"
9x8	120 3/8"	118 7/8"	123 7/8"	126 1/4"	120 3/8"	118 5/8"	122 1/8"
9x9	127 1/8"	125 5/8"	130 5/8"	133"	127 1/8"	125 3/8"	128 7/8"
10x8	133 3/4"	132 1/4"	137 1/4"	139 5/8"	133 3/4"	132"	135 1/2"
10x9	141 1/4"	139 3/4"	144 3/4"	147 1/8"	141 1/4"	139 1/2"	143"

^{*} On Transparent gauges with back tappings: Add 1-1/2" to dimension listed.

Ph: (800) 554-1394

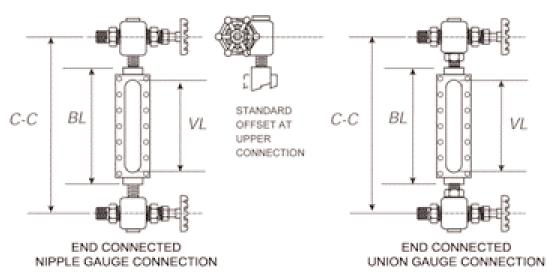
Fax: (845) 368-3040

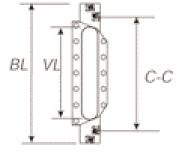
^{**} Add 1/2" to dimension listed.

^{***} Add 1" to dimension listed.



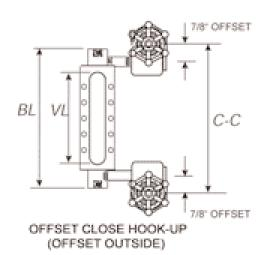
ARMORED LIQUID LEVEL GAUGES

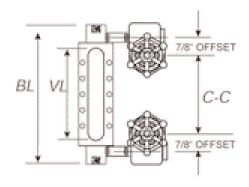




BL = BODY LENGTH VL = VISIBLE LENGTH C-C = CENTER TO CENTER

STANDARD CLOSE HOOK-UP



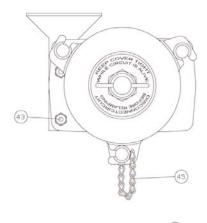


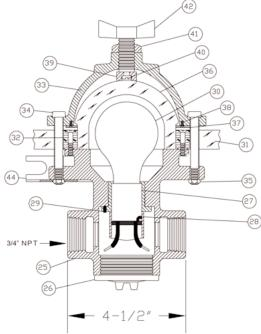
OFFSET CLOSE HOOK-UP (OFFSET INSIDE)

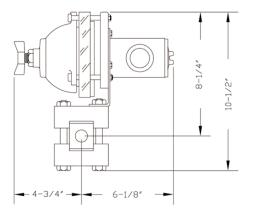
SIDE CONNECTED



ARMORED LIQUID LEVEL GAUGES







Ph: (800) 554-1394

ARCHON Ex Light

For Hazardous Areas Model XPI-20 - UL Approved

The ARCHON model XPI-20 distributes a uniform, bright light throughout the entire length of visible glass by means of a solid plastic wedge.

Lighting Fixtures for use in Hazardous Locations. Model XPI-20 Electric Gauge Illuminator for use in Hazardous Locations

CLASS 1, GROUPS B, C, & D. UL APPROVED



PART NO.	PART NAME
25	Housing
26	Housing Cover
27	Lamp Socket
28	Socket Housing
29	Socket Housing LK Screw
30	Lamp 58W-120V
31	Plastic Reflector
32	Reflector Screw
33	Dome Cover
34	Dome Cover Screw
35	Elastic Stop Nut
36	Dome
37	Dome Retainer
38	Retainer Screw
39	Dome Cup Washer
40	Shoulder Screw
41	Jam Nut
42	Thumb Screw
43	Bracket Cap Screw
44	Bracket
45	Chain Assembly

Fax: (845) 368-3040



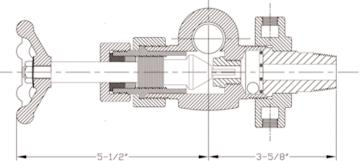
ARMORED LIQUID LEVEL GAUGES

HEATED or COOLED GAUGES

Internal Tube - Model IHT & External Tube Model H

Gauge Cocks - Offset - Model H





ARCHON Heated Gauges and Gauge Cocks are designed to meet certain conditions where heating is necessary to keep liquids flowing more freely to provide an accurate reading of the liquid level.

They are available in two configurations, internal and external tube. The internal type has a tube running through the liquid chamber and heats the liquid by direct contact. The External type has a tube attached to the outside of the chamber through which the heating medium can travel.



Fax: (845) 368-3040

For Reflex models the heating tube is attached to the back of the liquid chamber. For Transparent models the tubes are attached to either one or both sides of the liquid chamber. The Heated Gauge Cocks have a jacket union nut for circulating the heating or cooling medium. The jacket has four 1/4" tapped holes for required heating or cooling connections.

Contact ARCHON for specific application needs.

Custom designs are always available.





Ph: (800) 554-1394



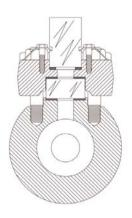
ARMORED LIQUID LEVEL GAUGES

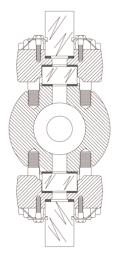
FROST PROOF GAUGES

Available on: Reflex Models

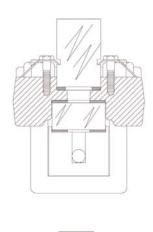
Transparent Models

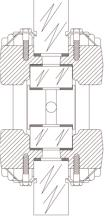
Large Chamber Reflex and Transparent Models











Fax: (845) 368-3040

Frost Proof Gauges are used extensively in the chemical, petroleum and other processing industries where low temperatures are involved. The plastic extension projects beyond the cover so that the frost cannot build up or accumulate in the visibility slot and obscure reading of the liquid level. The extension can be furnished 2" thru 6" above the cover as required.

Temperature range between -20°F to -150°F -

Bar Stock Chamber -Stainless Steel Covers-3 1/2% Nickel Steel, ASTM spec Bolts & Nuts - Stainless Steel

Doils & Inuis - Stairtiess Steel

Temperature range -150°F to -325°F

Ph: (800) 554-1394

All metal parts - Stainless Steel



ARMORED LIQUID LEVEL GAUGES

GAUGE MEASURING SCALES


ARCHON's measuring scale, as shown here, is manufactured from zinc alloy and is 1/8" x 2" wide. Numerals and graduations are raised 1/32", are sharp edged and clean cut.

The scale is mounted on a 1/4" thick backing and furnished with adjustable brackets. Numerals and graduations are easily read with foot numeral inserts which are bright chrome plated for contrast.

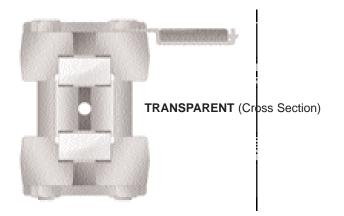
Scales are typically supplied from 0 to 11 in 1/8" increment graduations, but can also be supplied in the reverse style.

Alternate material choices are laminated plastic (Black on White or White on Black), Aluminum or Stainless Steel.

Scales are also available in metric measurements - centimeters and millimeters.









Fax: (845) 368-3040

Tubular Gauge with Guard Rods and Scales

Tubular gauges are also available with special bracket arrangements for use with ARCHON gauges using our Model SGP-18 Round Plastic Guards.



ARMORED LIQUID LEVEL GAUGES

ARCHON BB-100 Series O.S. & Y Gauge Cocks Bolted Bonnet, O.S. & Y Construction

ARCHON forged steel Outside Screw and Yoke (O.S. & Y) bolted bonnet gauge cocks, offset type, have a forged yoke and a separate follower packing gland to compress the stem packing. This design places the threaded portion of the valve stem outside the valve body to prevent contact with the process fluid. The valve stem is a non-rotating reciprocating stem. It slides to and from the valve seat with a non-rotating action, which allows for perfect seating and eliminates the possibility of galling at the valve seat. The valve stem is furnished with a backseating feature to permit the repacking of the valve stem packing while the valve is in service and under pressure. These gauge cocks are furnished with renewable seats and with or without stainless steel ball checks.

PIPING CONNECTIONS:

Gauge Cocks can be furnished with 1/2" or 3/4" NPT, or Flanged.

RATING:

3000 psig at 100°F or 1500 psig at 600°F

Materials of Construction

Standard Construction	<u>Steel</u>	<u>316 SS</u>
Body Forging	Steel	316L
Bonnet Forging	Steel	316
Stem and Seat	416SS	316

Optional Trim-316SS Stem and Seat Standard Packing

Non-Asbestos Valve Stem Packing Stainless Steel-Grafoil Spirotallic Gasket

Optional Packing

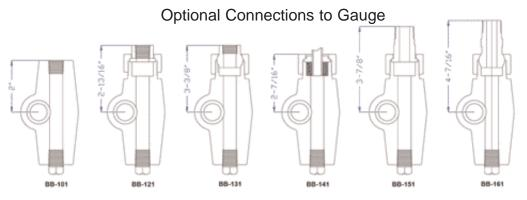
Ph: (800) 554-1394

Teflon Valve Stem Packing

Stainless Steel-Teflon Spirotallic Gasket



Fax: (845) 368-3040



ARMORED LIQUID LEVEL GAUGES

accommodate most pipe requirements.

ARCHON series 700 - OFFSET, INTEGRAL BONNET GAUGE COCKS ARCHON's series 700 gauge cocks have drop forged steel bodies with stainless steel trim, a threaded renewable seat and safety ball checks allowing the flow to automatically shut off, should the glass break. The ball may be omitted upon request. Various connection styles are available to

The special offset feature was designed to allow easy cleaning of the inside of the gauge. The drain and vent connections are directly aligned with the gauge chamber and are offset 7/8" from the center line of the vessel connection. It is possible to clean the inside of an end connected gauge through the drain and vent connections without removing the gauge from service.

The union gauge connections make it possible to turn the gauge to any desired angle for the most convenient visibility. The union vessel connections provide access to the ball check. Gauge cocks are typically furnished with handwheel operation, but can also be supplied with a lever.



MODEL NO. 705



MODEL NO. 725

PRESSURE RATINGS

4000 psig at 100°F or 1700 psig at 600°F. Exception: Model 745 (stuffing box) 1000 psig at 100°F.

STANDARD CONNECTIONS

Gauge: 1/2" NPT Female
Vessel: 3/4" NPT Male
Drain/Vent: 1/2" NPT Female

OPTIONAL CONNECTIONS

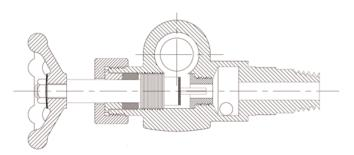
Gauge: 3/4" NPT Female

1/2" or 3/4" NPT Male Union 1/2" or 3/4" NPT Female Union

Vessel: 1/2" or 3/4" NPT Male Union

Fax: (845) 368-3040

1/2" or 3/4" NPT Female Union



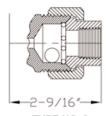
ARCHON Industries, Inc. 357 Spook Rock Road, Suffern NY 10901

sales@ARCHONind.com

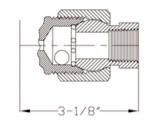


ARMORED LIQUID LEVEL GAUGES

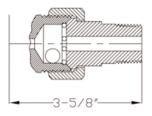
OPTIONAL CONNECTIONS TO VESSEL



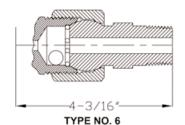
TYPE NO. 2



TYPE NO. 3



TYPE NO. 5



Gauge Cock models 751 thru 766 are NOT recommended for END CONNECTED GAUGES.

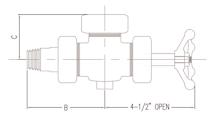
First Numeral: Indicates Type of Gauge Cock Second Numeral: Indicates Type of Connection to Gauge Third Numeral: Indicates Type of Connection to Vessel

Types of Connections

- 0-Threaded Connection
- 1-Female Union Connections
- 2-Female Spherical Union Connections
- 3-Stuffingbox Connections
- 4-Male Union Connections

Ph: (800) 554-1394

5-Male Spherical Union Connections



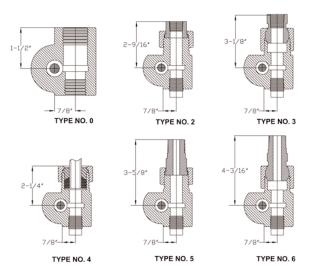
Dimension 'B': See Optional Connections to Vessel **Dimension 'C'**: See Optional Connections to Gauge

Connections **Connections** Model to Vessel to Gauge Number 1/2" or 3/4" NPT Female 1/2" or 3/4" NPT Female Union 702 703 1/2" or 3/4" NPT Female 1/2" NPT Female Spherical Union 705 1/2" or 3/4" NPT Female 1/2" or 3/4" NPT Male Union 1/2" or 3/4" NPT Male 1/2" or 3/4" NPT Female 706 Spherical Union 721 1/2" or 3/4" NPT Female 1/2" or 3/4" NPT Male Union Non-Union Solid Shank 722 1/2" or 3/4" NPT Female Union 1/2" or 3/4" NPT Female Union 1/2" or 3/4" NPT Female Union 1/2" NPT Female Spherical Union 723 1/2" or 3/4" NPT Female Union 1/2" or 3/4" NPT Male Union 725 1/2" or 3/4" NPT Female 1/2" or 3/4" NPT Male 726 Union Spherical Union 1/2" NPT Female 731 1/2" or 3/4" NPT Male Spherical Union Non-Union Solid Shank 732 1/2" NPT Female 1/2" or 3/4" NPT Female Spherical Union Union 1/2" NPT Female Spherical 1/2" NPT Female 733 Spherical Union Union 735 1/2" NPT Female 1/2" or 3/4" NPT Male Union Spherical Union 1/2" NPT Female 1/2" or 3/4" NPT Male 736 Spherical Union Spherical Uniopn 1/2", 5/8", 3/4" Stuffing Box 1/2" or 3/4" NPT Male Union 745 1/2" or 3/4" NPT Male 751 1/2" or 3/4" NPT Male Non-Union Solid Shank 1/2" or 3/4" NPT Male Union 752 1/2" or 3/4" NPT Female Union 1/2" or 3/4" NPT Male Union 1/2" NPT Female Spherical Union 753 1/2" or 3/4" NPT Male Union 1/2" or 3/4" NPT Male Union 755 1/2" or 3/4" NPT Male 1/2" or 3/4" NPT Male 756 Union Spherical Union 1/2" or 3/4" NPT Male 761 1/2" or 3/4" NPT Male Spherical Union Non-Union Solid Shank 1/2" or 3/4" NPT Male 1/2" or 3/4" NPT Female 762 Spherical Union Union 763 1/2" or 3/4" NPT Male 1/2" NPT Female Spherical Spherical Union Union 1/2" or 3/4" NPT Male 1/2" or 3/4" NPT Male Union 765 Spherical Union 1/2" or 3/4" NPT Male 766 1/2" or 3/4" NPT Male

OPTIONAL CONNECTIONS TO GAUGE

Spherical Union

Spherical Union



Fax: (845) 368-3040



ARMORED LIQUID LEVEL GAUGES

ARCHON series 900 - OFFSET, UNION BONNET GAUGE COCKS



MODEL NO. 925

ARCHON's series 900 gauge cocks have drop forged steel bodies with stainless steel trim, a threaded renewable seat, union bonnet and safety ball checks allowing the flow to automatically shut off, should the glass break. The ball may be omitted upon request. The 900 series gauge cocks are quick closing and are equipped with backseating stems to allow repacking while under pressure. This backs out the stem to its limit so the knob on the end of the stem seats against the sleeve which stops fluid from reaching the packing. Various connection styles are available to accommodate most pipe requirements.

The special offset feature was designed to allow easy cleaning of the inside of the gauge. The drain and vent connections are directly aligned with the gauge chamber and are offset 7/8" from the center line of the vessel connection. It is possible to clean the inside of an end connected gauge through the drain and vent connections without removing the gauge from service.

The union gauge connections make it possible to turn the gauge to any desired angle for the most convenient visibility. The union vessel connections provide access to the ball check. Gauge cocks are typically furnished with handwheel operation, but can also be supplied with a lever.



MODEL NO. 905

Ph: (800) 554-1394

PRESSURE RATINGS

4000 psig at 100°F or 1700 psig at 600°F. Exception: Model 945 (stuffing box) 1000 psig at 100°F.

STANDARD CONNECTIONS

Gauge: 1/2" NPT Female
Vessel: 3/4" NPT Male
Drain/Vent: 1/2" NPT Female

OPTIONAL CONNECTIONS

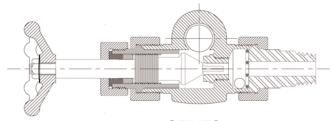
Gauge: 3/4" NPT Female

1/2" or 3/4" NPT Male Union 1/2" or 3/4" NPT Female Union

Vessel: 1/2" or 3/4" NPT Male Union

Fax: (845) 368-3040

1/2" or 3/4" NPT Female Union



900 SERIES



Connections

to Vessel

Section: 2010 Bulletin: 1030 Issued: 10/2008

Connections

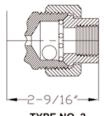
ARMORED LIQUID LEVEL GAUGES

Model

966

Spherical Union

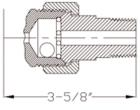
OPTIONAL CONNECTIONS TO VESSEL

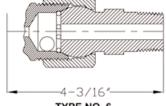


-1/8

TYPE NO. 2

TYPE NO. 3





TYPE NO. 5

TYPE NO. 6

Gauge Cock models 951 thru 966 are NOT recommended for **END CONNECTED GAUGES.**

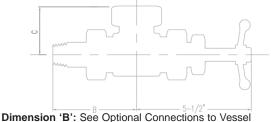
First Numeral: Indicates Type of Gauge Cock Second Numeral: Indicates Type of Connection to Gauge Third Numeral: Indicates Type of Connection to Vessel

Types of Connections

- 0-Threaded Connection
- 1-Female Union Connections
- 2-Female Spherical Union Connections
- 3-Stuffing box Connections
- 4-Male Union Connections

Ph: (800) 554-1394

5-Male Spherical Union Connections

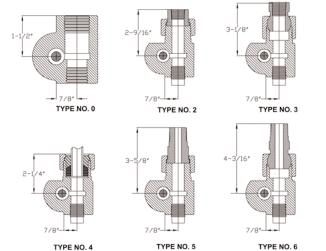


Dimension 'C': See Optional Connections to Gauge

to Gauge Number 1/2" or 3/4" NPT Female 1/2" or 3/4" NPT Female Union 902 903 1/2" or 3/4" NPT Female 1/2" NPT Female Spherical Union 905 1/2" or 3/4" NPT Female 1/2" or 3/4" NPT Male Union 1/2" or 3/4" NPT Female 1/2" or 3/4" NPT Male 906 Spherical Union 1/2" or 3/4" NPT Female 1/2" or 3/4" NPT Male 921 Union Non-Union Solid Shank 922 1/2" or 3/4" NPT Female Union 1/2" or 3/4" NPT Female Union 1/2" or 3/4" NPT Female Union 1/2" NPT Female Spherical Union 923 1/2" or 3/4" NPT Female Union 925 1/2" or 3/4" NPT Male Union 1/2" or 3/4" NPT Female 1/2" or 3/4" NPT Male 926 Spherical Union Union 1/2" NPT Female 1/2" or 3/4" NPT Male 931 Spherical Union Non-Union Solid Shank 1/2" NPT Female 1/2" or 3/4" NPT Female 932 Spherical Union Union 1/2" NPT Female 1/2" NPT Female Spherical 933 Spherical Union Union 1/2" or 3/4" NPT Male Union 935 1/2" NPT Female Spherical Union 1/2" NPT Female 1/2" or 3/4" NPT Male 936 Spherical Union Spherical Uniopn 1/2" or 3/4" NPT Male Union 1/2", 5/8", 3/4" Stuffing Box 945 951 1/2" or 3/4" NPT Male 1/2" or 3/4" NPT Male Union Non-Union Solid Shank 1/2" or 3/4" NPT Male Union 952 1/2" or 3/4" NPT Female Union 1/2" or 3/4" NPT Male Union 1/2" NPT Female Spherical Union 953 955 1/2" or 3/4" NPT Male Union 1/2" or 3/4" NPT Male Union 1/2" or 3/4" NPT Male 1/2" or 3/4" NPT Male 956 Union Spherical Union 1/2" or 3/4" NPT Male 1/2" or 3/4" NPT Male 961 Spherical Union Non-Union Solid Shank 1/2" or 3/4" NPT Male 1/2" or 3/4" NPT Female 962 Spherical Union Union 963 1/2" or 3/4" NPT Male 1/2" NPT Female Spherical Spherical Union Union 1/2" or 3/4" NPT Male 1/2" or 3/4" NPT Male Union 965 Spherical Union 1/2" or 3/4" NPT Male 1/2" or 3/4" NPT Male

OPTIONAL CONNECTIONS TO GAUGE

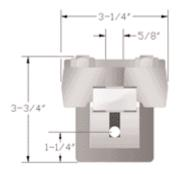
Spherical Union



Fax: (845) 368-3040

ARMORED LIQUID LEVEL GAUGES

REFLEX



Cross Section



sales@ARCHONind.com



SPARE PARTS

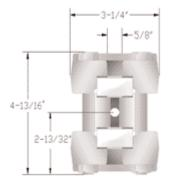


Cover



Liquid Chamber P2R (Reflex) P2T (Transparent)

TRANSPARENT



Cross Section







ARMORED LIQUID LEVEL GAUGES

Side Connected Installations Close Hook-up

To obtain the maximum length of visibility within vessel centers, all ARCHON Reflex and Transparent gauges can be side-tapped. Mounting the gauge to the vessel can be achieved by choosing a style of flange, nipple or gauge cock most suitable to your application. Back connections are also available.

Standard centers for side connections are equal to the standard overall body length. Standard centers for back connections on transparent gauges are equal to the standard overall body length, and are 1-1/2" greater on the Transparent gauges.

Connections on all gauges are available in 1/2" or 3/4" NPT (Please refer to the table on Page 9 for vessel center dimensions)





Ph: (800) 554-1394



Size Connections

- 1/2" Side with 1/2" Top & Bottom Dimension "A" = 1 1/8"
- 1/2" Side with 3/4" Top & Bottom Dimension "A" = 1 1/2"
- 3/4" Side with 1/2" Top & Bottom Dimension "A" = 1 1/2"
- 3/4" Side with 3/4" Top & Bottom Dimension "A" = 1 3/4"

Fax: (845) 368-3040



ARMORED LIQUID LEVEL GAUGES

END AND SIDE CONNECTED OPTIONAL ASSEMBLIES

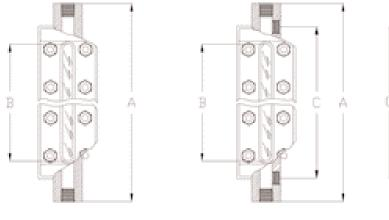






FIGURE NO. 2A




FIGURE NO. 3

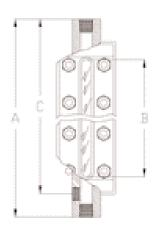


FIGURE NO. 3A

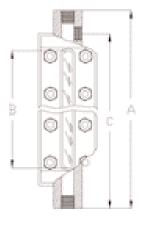


FIGURE NO. 4

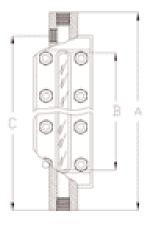


FIGURE NO. 4A

Ph: (800) 554-1394



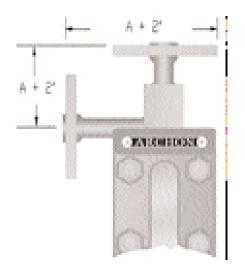
ARMORED LIQUID LEVEL GAUGES

FLANGED GAUGE ASSEMBLIES

Note: All Gauges and/or Gauge Cocks with Flanged Connections will be rated per ANSI B16.34 Flanged rating or Gauge rating, whichever is lower.

The Flanged Mounting arrangements described herein were drawn up to show possible configurations of our Reflex and Transparent Gauges. When specifying please indicate your preferred configuration by calling out the Style Number of the assembly, Size, Type, Pressure Rating of the flanges required and the "A", "C" and "D" dimensions. If you do not specify the Visibility "B" dimension desired we will provide maximum visibility according to the dimension given. Connections between the gauge and flanges can be furnished with or without welding.

FLANGE		Α	
Rating	Size	A .	
150#	1/2"	1-7/8"	
	3/4"	1-7/8"	
	1"	2"	
300#	1/2"	2"	
	3/4"	2"	
	1"	2-3/8"	
600#	1/2"	2-1/4"	
	3/4"	2-1/2"	
	1"	2-5/8"	
900# & 1500#	1/2"	3"	
	3/4"	3-1/8"	
	1"	3-1/2"	



Ph: (800) 554-1394



Model RL Flanged Assembly Style No. 3FA

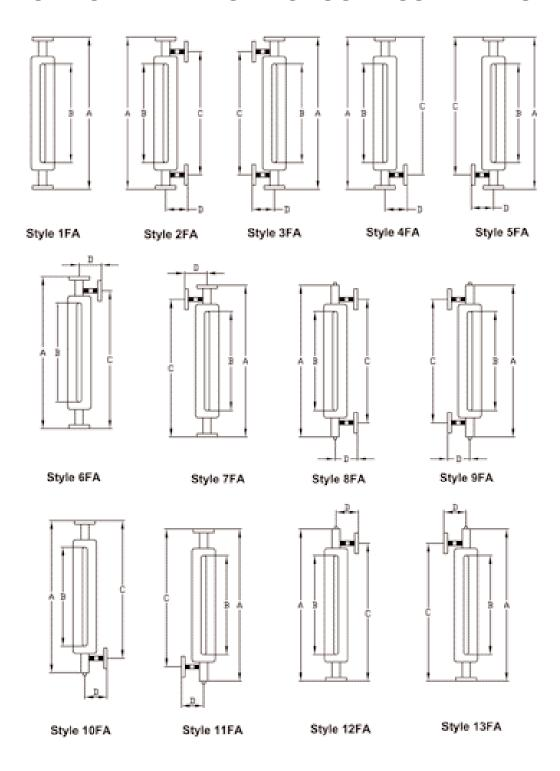


ARCHON Industries, Inc. 357 Spook Rock Road, Suffern NY 10901



ARMORED LIQUID LEVEL GAUGES

OPTIONAL FLANGED GAUGE ASSEMBLIES



Fax: (845) 368-3040 ARCHON Industries, Inc.
357 Spook Rock Road, Suffern NY 10901



TUBULAR LIQUID LEVEL GAUGES

TUBULAR GLASS GAUGES

Forged Steel Gauge Cocks - Stainless Steel Trim Integral Bonnet Design

Threaded Renewable Seats - Safety Ball Checks
Pyrex Tubular Glass - Guard Rods

Offset Type-Model No. 745

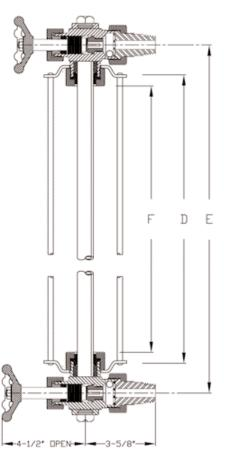
ARCHON's Tubular gauge assemblies are comprised of one pair of forged steel gauge cocks, four guard rods, guard rod holders and pyrex tubular glass. The gauge cocks have integral bonnets, stainless steel trim, a threaded renewable seat and stainless steel ball checks. The stainless steel stem is fitting with an extension tip to unseat the ball check when the valve is in the closed position. Gauge cocks have tapered union connections to the vessel for easier assembly and installation. The tubular glass connections are stuffing box type complete with a packing gland to prevent torsional stress on the glass when packing nuts are tightened.

Gauge cocks are typically furnished with handwheel operation, but can also be supplied with a lever.

Drain and vent connections are 1/2" or 3/4" female NPT and plugged.

CAUTION

Do not attempt to clean the inside of the tubular glass gauges with any abrasive object. Scratching the glass surface, particularly on the inside may weaken the glass and lead to damage.



MODEL NO.745

Fax: (845) 368-3040

Pressure Rating:

Ph: (800) 554-1394

The maximum working pressure is directly dependent on the rating of the tubular glass.

OFFSET DESIGN

Shank Size	Glass Diam.	Gauge Cocks Model		Operation	Approx. Weight
1/2"	5/8"	No. 74	5	Hand Wheel	10 lbs
3/4"	3/4"	No. 74	5	Hand Wheel	10 lbs
		DIMENS	SIONS		
		D		F	
	Glas	s Length	Visi	bility	
	E Le	ss 2 1/4"	Eless	s 4 1/2"	



TUBULAR LIQUID LEVEL GAUGES

TUBULAR GLASS GAUGES

Forged Steel Gauge Cocks - Stainless Steel Trim Union Bonnet Design

Threaded Renewable Seats - Safety Ball Checks
Pyrex Tubular Glass - Guard Rods

Offset Type-Model No. 945

ARCHON's Tubular gauge assemblies are comprised of one pair of forged steel gauge cocks, four guard rods, guard rod holders and pyrex tubular glass. The gauge cocks have union bonnets, stainless steel trim, a threaded renewable seat and stainless steel ball checks. The stainless steel stem is fitting with an extension tip to unseat the ball check when the valve is in the closed position. Gauge cocks have tapered union connections to the vessel for easier assembly and installation. The tubular glass connections are stuffing box type complete with a packing gland to prevent torsional stress on the glass when packing nuts are tightened.

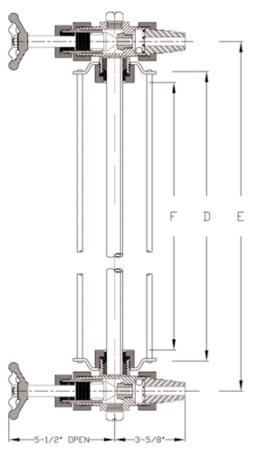
Gauge cocks are typically furnished with handwheel operation, but can also be supplied with a lever.

Drain and vent connections are 1/2" or 3/4" female NPT and plugged.

CAUTION

Do not attempt to clean the inside of the tubular glass gauges with any abrasive object. Scratching the glass surface, particularly on the inside may weaken the glass and lead to damage.

Fax: (845) 368-3040



MODEL NO.945

Pressure Rating:

The maximum working pressure is directly dependent on the rating of the tubular glass.

OFFSET DESIGN

Shank Size	Glass Diam.	Gauge Cocks Model	Operation	Approx. Weight
1/2"	5/8"	No. 945	Hand Wheel	11 lbs
3/4"	3/4"	No. 945	Hand Wheel	11 lbs

DIMENSIONS

D F
Glass Length Visibility
E Less 2 1/4" E less 4 1/2"



Issued: 10/2008

Section: 2010

Bulletin: 1030

TUBULAR LIQUID LEVEL GAUGES

TUBULAR GAUGES

ARCHON SAFETY GAUGE GLASS PROTECTOR SGP - 18

The ARCHON model SGP-18 consists of a piece of round clear plastic tube, with a metal retainer on each end and four rods. The tube is slotted at the rear for the entire length so that it can be slipped over the tubular gauge glass without any interference. It is quick and simple to install or remove.




Maximum Recommended Working Pressure-PSIG

Type Glass	_	sure Pyrex ir Glass		ne Pyrex nr Glass	Heavy Wal Tubular	
Glass Length	Temperatures Up to 150°F No Corrosion	Steam Boiler Service Up to 425°F	Temperatures Up to 150°F No Corrosion	Steam Boiler Service Up to 425°F	Temperatures Up to 150°F No Corrosion	Steam Boiler Service Up to 425°F
Up to 12"	400	300	330	275	600	340
13" to 18"	355	275	300	260	600	320
19" to 24"	315	250	260	250	580	300
25" to 30"	275	***	230	***	550	***
31" to 36"	240	***	200	***	500	***
37" to 48"	190	***	160	***	340	***
49" to 60"	145	***	125	***	Maximum Land	46 40" Lang
61" to 72"	100	***	90	***	Maximum Length 48" Long	

*** NOT RECOMMENDED FOR SERVICE AT THIS TEMPERATURE

Ph: (800) 554-1394



TUBULAR GLASS GAUGES & EXPLOSION PROOF **ILLUMINATOR MODEL XPI-20**

Tubular Glass Gauges

All ARCHON Tubular Gauges share the following quality features:

Standard Features:

- Forged gauge cocks
- Safety ball checks
- Tubular borosilicate glass
- · Four protective guard rods
- 300psi Maximum pressure @ 150°F (Red Line Glass).
- 400psi Maximum pressure @ 150°F (High Pressure Glass).
- 600psi Maximum pressure @ 150°F (Heavy Wall Glass).
- 200psi Maximum pressure @ 150°F (Models 504, 505 and 507)

Tubular Gauge With Model 745 Gauge Cocks

This level gauge consists of a pair of our offset forged gauge cocks with integral bonnet design and 5/8" or 3/4" diameter sight glass. The Tubular Gauge with Model 745 Gauge Cocks is available in carbon steel, carbon steel with SS wetted parts or all 316SS parts.

Tubular Gauge with Model 945 Gauge Cocks with SGP-18 Glass Protector

Tubular Gauge With Model 945 Gauge Cocks

This level gauge consists of a pair of our offset forged gauge cocks with union bonnet design and 5/8" or 3/4" diameter sight glass. The Tubular Gauge with Model 945 Gauge Cocks is available in carbon steel, carbon steel with SS wetted parts, Monel or Alloy-20 wetted parts or all 316SS parts.

NEW!

Brass Tubular Gauge Models 504, 505 and 507


These level gauges consist of a pair of forged brass gauge cocks and 5/8" or 3/4" diameter sight glass.

SGP-I8 Safety Glass Gauge Protector For **Tubular Gauge**

The ARCHON tubular gauge protector consists of a round clear plastic tube and a pair of metal retainers and four guard rods.

Explosion Proof Thru-Vision Gauge Illuminator Model XPI-20

The ARCHON Explosion Proof Illuminator Model XPI-20 distributes a uniform and brighter light for the entire length of the sight glass. The illuminator uses a plastic wedge mounted behind the gauge with an air space between the wedge and the sight glass. The model XPI-20 is UL approved for hazardous locations, Class I, Groups B, C & D.



Thru-Vision Gauge with Model XPI-20 Illuminator





GAUGE COCKS

Gauge Cock Model 725

Offset Style Gauge Cocks

ARCHON's line of offset type forged gauge cocks are designed to allow easy cleaning of the inside of the gauge. The drain and vent connections are on center with the liquid chamber and offset ⁷/₈" from the vessel connections. With this style body it is possible to clean the inside of an end connected gauge without removing it from service. All of ARCHON's offset style gauge cocks share the following features:

Standard Features:

- Forged Steel bodies, Stainless Steel trim
- Safety ball checks
- Screwed renewable seat
- 1/2" or 3/4" female NPT gauge connection
- 3/4" male union NPT vessel connection
- 1/2" female NPT vent & drain connections (Models 701-706 and 901-906)
- 3/4" female NPT vent & 1/2" female NPT drain connections (Models 721-766 and 921-966)
- Integral bonnet Series 700
- Union bonnet Series 900
- 4000psi Maximum pressure @ 100°F
- 1500psi Maximum pressure @ 750°F

Optional Features:

- 1/2" or 3/4" female NPT union connections
- 1/2" or 3/4" female NPT spherical union connections
- 1/2" or 3/4" male NPT union connections
- 1/2" or 3/4" male NPT spherical union connections
- 1/2" or 3/4" male NPT solid shank vessel connections
- Monel or Alloy 20 body with 316SST wetted parts (Series 900)

OS&Y Style Gauge Cocks

The ARCHON BB-100 Series bolted bonnet gauge cocks have a forged bonnet and separate stem packing gland. The design of the BB-100 places the threaded portion of the valve stem outside of the body to prevent contact with the process fluid. The stem itself is a backseating design that allows the valve to be repacked while in service and under pressure. The BB-100 series includes a renewable seat and safety ball check.



Gauge Cock Model 905

DISTRIBUTED BY:

ARCHON Industries, Inc. 357 Spook Rock Road Suffern, NY 10901 Phone: 845-368-3600 Fax: 845-368-3040 Website: www.ARCHONind.com